4 所得控除・税額控除

(Income Deductions & Tax Credits)

①医療費控除 (Medical Expense Deductions)

[Attach: Statement for deductions for medical expenses]

Enter in medical expenses paid from January to December by you for yourself, your spouse, or relatives living in the same household as you.

If you are claiming medical expense deductions, fill in the separate form "Statement for deductions for medical expenses" and submit it along with the tax return. **You are not required to attach any receipts.

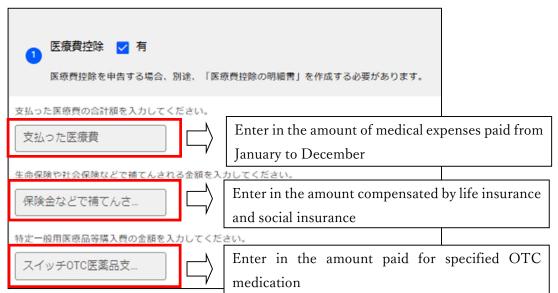
(Steps)

(a) Check the 「有」(Have) box.





(b) Enter in each item.



②社会保険料控除(Social Insurance Premium Deductions)【Attach: Notification of Completed Payment or document that shows payment amounts】

Enter in insurance premiums not listed on a Tax Withholdings Certificate.

Enter in the amount paid for insurance premiums from January to December by you for yourself, your spouse or relatives living in the same household as you. However, any insurance premiums withheld from your Employment Income or Public Pension for your spouse or

relatives living in the same household as you can not be combined.

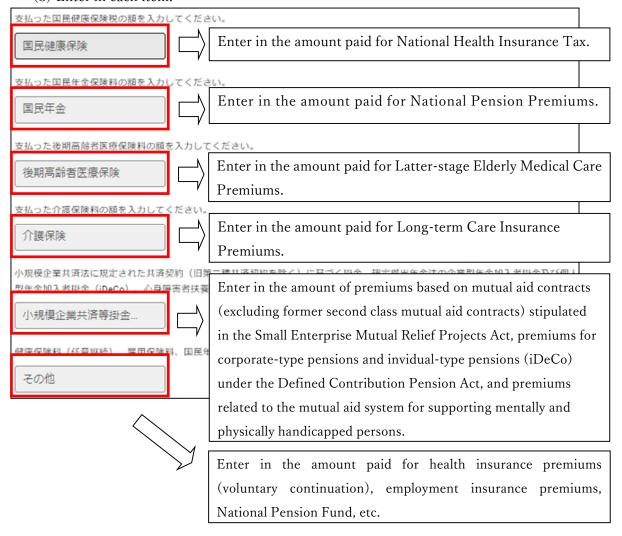
**Only enter in the amount for 「Small business mutual aid premiums (such as iDeCo)」 that you as the policy owner have paid.

(Steps)

(a) Check the 「有 | (Have) box.



(b) Enter in each item.



③生命保険料控除(Life Insurance Premium Deductions)【Attach: Document that shows the type ofl ife insurance, the policy owner, and the amount paid】

Enter in insurance premiums not listed on a Tax Withholding Certificate.

Enter in the amount paid for insurance premiums (minus any dividends or rebates, if any) from January to December by you for yourself, your spouse or relatives living in the same household as you.

(Steps)


(a) Check the 「有」(Have) box.



(b) Click on「生命保険料 1 枚目」(Life Insurance Premiums Page 1).



(c) Select the type of life insurance.



- ○新生命保険料(New life insurance premiums): Premiums for new policies or renewals on or after 1 January 2012
- ○旧生命保険料(Old life insurance premiums): Premiums for policies or renewals on or before 31 December 2011
- ○介護医療保険料(Medical care insurance premiums)
- ○新個人年金保険料(New personal pension insurance premiums):

Premiums for new policies or renewals on or after 1 January 2012

○旧個人年金保険料(Old personal pension insurance premiums):

Premiums for policies or renewals on or before 31 December 2011.

(d) Enter in the amount paid for insurance policy premiums.



(e) If you have more than one life insurance policy, click the $\lceil + \rfloor$ button and repeat steps (c) and (d).




④地震保険料控除(Earthquake Insurance Premium Deductions)【Attach: Document that shows the type of insurance, the policy owner, and the amount paid】

Enter in insurance premiums not listed on a Tax Withholding Certificate.

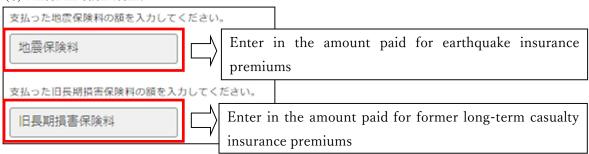
Enter in the amount paid for insurance premiums by you for a house you, your spouse, or relative living in the same household as you own and use for regular residence or a personal property used for daily living (excluding business use).

(Steps)

(a) Check the 「有 | (Have) box.



(b) Enter in each item.



(c) If you have more than one earthquake insurance policy, click the $\lceil + \rfloor$ button and repeat step (b).



- ⑤寡婦、ひとり親、勤労学生控除 (Deductions for Widows, Single Parents & Working Students) Enter in if any of the following apply to you as of 31 December.
- ODeductions for Single Parents

Those whose spouse are deceased (or uncertain), have not remmaried after divorce, or are unmarried (excluding common law marriages) and the below applies to you.

- (1) Your total income between January to December was less than 5,000,000 yen.
- (2) You have at least one child in your household whose total income is less than 480,000 yen.
- ODeductions for Widows or Divorcees

For those that "Deductions for Single Parent" was not applicable to, your total income between January to December was less than 5,000,000 yen, and if either of the following applies to you.

- (1) Women who are divorced and have at least one dependent living in their household whose total income is less than 480,000 yen.
- (2) Women whose husband are deceased (or uncertain) and have no dependents.
- ODeductions for Working Students [Attach: Student I.D.]

For those that received employment income from January to December, their total employment income was less than 750,000 yen, and income other than employment income was less than 100,000 yen.

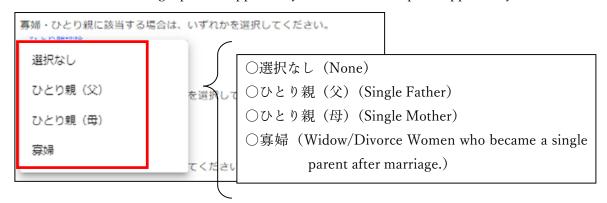
(Employment Income includes Business Income, Employment Income, Retirement Income, and Miscellaneous Income.)

(Steps)

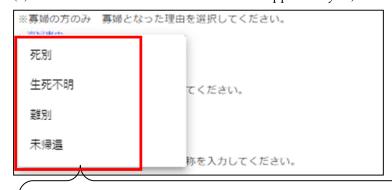
(a) Check the 「有」(Have) box.



(b) If deductions for single parents applies to you, select which option applies to you.



(c) If deductions for widows or divorcees applies to you, select the reason.



- ○死別 (Spouse is deceased)
- ○生死不明 (Unable to ascertain your spouse's whereabouts, unsure if they are alive or not)
- ○離別 (Divorced)
- ○未帰還(※For those who would like to learn more about this condition, please contact the Income Tax Division.)

(d) If you are a working student, select 「該当」(Yes).



(e)If you selected 「該当」(Yes) in section (d), enter the name of the school you attend.



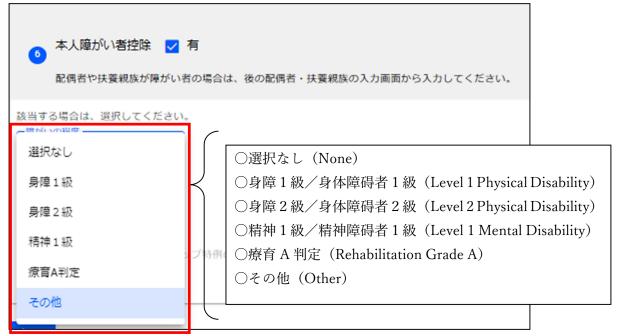
⑥本人障がい控除(Deductions for Disabilities) 【Attach: Disability Certificate, Rehabilitation Passbook, etc.】

Enter in if either of the following apply to you as of December 31.

OPerson with special needs

Those with a level 1 or 2 physical disability, Level 1 Mental Disability Certificate, or Rehabilitation Grade A Certificate

ODisability: Those with a disability, but not a person with special needs.



⑦寄附金控除(Deductions for Donations) 【Attach: Certificate of donation or receipt with donation amount】

Enter in donations made to the following organizations by 31 December.

[Organizations]

- · Subject to special exemption (Hometown tax payment): Organizations designated by the Minister of Internal Affairs and Communications, Disaster Relief Donations
- · Not subject to special exemption: Tokyo Metropolitan Government, Sumoto (Hyogo Prefecture), Tsuno (Miyazaki Prefecture)
- · Community Chest of Japan Miyazaki Branch, Japanese Red Cross Society Miyazaki Branch
- · Ordinance Designated (Miyazaki Prefecture): Organizations designated by Miyazaki Prefecture
- · Ordinance Designated (Miyazaki City): Organizations designated by Miyazaki City

(Steps)

(a) Check the 「有」(Have) box.

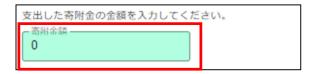


(b) Select which type of organization you donated to. Enter in the organization and the amount donated.



名称(自治体、団体等)を入力してください。 寄附先

(d) Enter in the donation amount.



(e) If you donated to more than one organization, click the $\lceil + \rfloor$ button, and repeat steps (b) through (d).



After you have completed entering in data, click the 「次へ」 (Next) button.

