

Items that do not fit into a large bag can be taped to or covered with a large bag—one type of item per bag—as long as it is within one meter in length, width, and height.



Do not double-bag garbage.

Unclean items should be disposed of with burnable garbage.

PET bottles

Twice a month





PET beverage, seasoning, sake or other food bottles Colorless, clear bottles only

* Dispose of colored or opaque bottles as burnable garbage.



Remove caps and labels. Dispose of colored or unclean bottles, and bottles with irremovable caps or labels as burnable garbage.

Empty cans and empty bottles *Change in sorting Twice a month







Beverage/food cans less than 20 cm in any direction or diameter

Beverage/food bottles, medicine bottles, non-white cosmetic bottles

Always rinse the can or bottle clean. Remove the cap or lid so that no foreign matter remains inside and place metal lids in the same "empty cans and empty bottles" bag. *Cans or bottles with a closed lid or cap cannot be collected.

Large Garbage (designated items or anything larger than 1 m)

You have 2 choices on how to dispose of large garbage.

(1) Call the Miyazaki City Call Center (225-2111) to request a garbage pickup.

Call Center Hours: 8:00 - 17:15 excluding Saturdays, Sundays and holidays You can request a garbage pickup online from the Mivazaki City website. A pickup fee is required separately. * Restrictions may apply.

Air conditioners, TVs, freezers, refrigerators, washing machines, clothes dryers

ecyclable home appliances

You can request a pickup for up to three items at a time. The pickup date cannot be designated. Purchase Home Appliance Recycling Coupons prior to pickup if disposing of recyclable home appliances. (Home Appliance Recycling Coupon Center ☎0120-319-640)

(3) Bring your large garbage to the Eco Clean Plaza Miyazaki. Dropoff requires a separate Garbage Processing Fee.

* Recyclable home appliances and other items are not accepted.

Seven Basic Rules for Garbage Collection in Miyazaki City

1) Designated bags

Set out "burnable garbage" and "non-burnable garbage" in the designated bags. There are four Large, Medium,

② Garbage collection points

Garbage collection point are managed by local authorities. To find the garbage collection point closest to you, ask your neighbors or the local authorities in your area. Do not set out garbage in plastic bins as collectors may mistake them for other purposes.

3 When to set out garbage

Set out your garbage in the designated collection point by 8:30 a.m. The collection time may vary due to that day's collection schedule, the amount of garbage being collected, or for other

4 Amount of garbage that can be set out

You may set out up to 5 bags of garbage at a time. If you want to dispose of 6 or more bags of garbage, bring your garbage to the Eco Clean Plaza Miyazaki or ask a professional agent to dispose

⑤ Recyclables

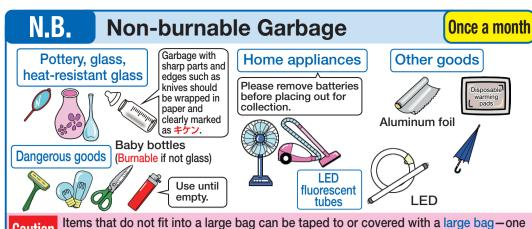
Wash and dry recyclables (plastic containers and packaging, PET bottles, empty cans and bottles, paper packaging, etc.) before setting them out for collection. The only trash bags you can use are colorless, clear bags of less than 45L or colorless, translucent shopping bags. Do not double-bag

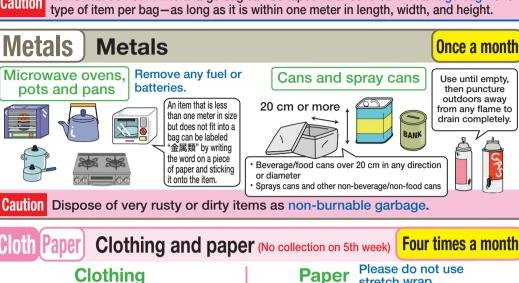
6 If garbage is left uncollected

Garbage that is set out in violation of these rules will be affixed with an identifying sticker and left behind. If your garbage is not collected, take it home and set it out on the next collection day in line

(7) Items that are NOT collected

Soil, sand, stones, car parts (tires, seats, bumpers, etc.), batteries, fire extinguishers, oil heaters, button batteries, Ni-Cd batteries, etc. Please inquire about these with a specialist recycler, manufacturer, or retail store.









feathers as burnable garbage

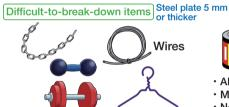


Paper packaging wet, or stuffed with cotton or

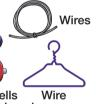
On rainy collection days, place clothing and paper in clear bags so they do not get wet.

Other papers









Batteries Type Code

Remove any

adhesive tape

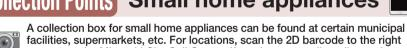
Once a month

Alkaline batteries Manganese batteries

· Non-rechargeable lithium batteries · Lithium coin batteries

Button batteries (SR, PR and LR types) will not be collected. Please bring those types of batteries to shops such as electronic stores that will collect them for recycling. Place small rechargeable batteries into a collection box for small home appliances.

Collection Points Small home appliances





Fluorescent tubes

* Broken fluorescent tubes are non-burnable garbage

Mercury thermometers

Non-LED

facilities, supermarkets, etc. For locations, scan the 2D barcode to the right or contact the Miyazaki City Call Center. If you have a small appliance that does not fit into the 25 cm x 10 cm collection box opening, remove the



batteries, then put it out as non-burnable garbage. * Put small rechargeable batteries (including mobile batteries), electronic cigarettes and

heat-not-burn tobacco products into the collection box for small home appliances. * If a rechargeable battery cannot be removed from a device, inquire with the product



manufacturer or retail store about collection or contact the Miyazaki City Environmental

*PLEASE DO NOT dispose of lithium-ion batteries used in rechargeable home appliances with regular garbage.

Collection Points Waste cooking oil

Waste cooking oil (vegetable oil) from households is collected at certain municipal facilities, etc. Scan the 2D barcode to the right to learn how to prepare the oil for collection or to find the locations of collection boxes.



Contact Information

Household garbage separation and collection

Miyazaki City Call Center **23** 0985-25-2111 Mivazaki City Environmental Affairs Section 2 0985-21-1762

●Bringing household garbage to ECPM 🛮 Eco Clean Plaza Miyazaki 🕿 0985-30-6511

lue Home appliance recycling fee \Rightarrow Home Appliance Recycling Coupon Center $lue{x}$ 0120-319-640

Personal computers ⇒ PC 3R Promotion Association ☎ 03-5282-7685 or request online at www.renet.jp

■Batteries for small appliances, office and AV equipment, etc. ⇒ Search for cooperating stores/organizations at www.jbrc.com

■Button batteries ⇒ Button Battery Recycling Promotion Center ☎ 0120-266-205

 $lue{}$ Fire extinguishers \Rightarrow Fire Extinguisher Recycling Promotion Center lacktriangleright 03-5829-6773

Information on collection during a disaster such as a typhoon \Rightarrow Automated message phone number $\,$ ৃ 0985-27-3588Information about the suspension of garbage collection can be obtained by automated phone message or by checking the city's website or the Miyazaki Garbage Sorting App. Suspension due to a typhoon will be announced