

Items that do not fit into a large bag can be taped to or covered with a large bag—one type of item per bag—as long as it is within one meter in length, width, and height. \*Taping (or covering) is only allowed when using a large bag.

#### **Plastic** Plastic containers and packaging Once a week Packaging, cups **Bottles** Caps Look for this symbol Plastic bags **Padding Styrofoam** Wrappers

Do not double-bag garbage. Unclean items should be disposed of with burnable garbage.

**PET bottles** 

Twice a month





PET beverage, seasoning, sake or other food bottles Colorless, clear bottles only

\* Dispose of colored or opaque bottles as burnable garbage.



Remove caps and labels. Dispose of colored or unclean bottles, and bottles with irremovable caps or labels as burnable garbage.

#### **Empty cans and empty bottles** Cans/Bottles

Twice a month







Beverage/food cans less than 20 cm in any direction or diameter Beverage/food bottles, medicine bottles,

non-white cosmetic bottles

Always rinse the can or bottle clean. Remove the cap or lid so that no foreign matter remains inside and place metal lids in the same "empty cans and empty bottles" bag. \*Cans or bottles with a closed lid or cap cannot be collected.

## Large Garbage (designated items or anything larger than 1 m)

You have 2 choices on how to dispose of large garbage. \*A pickup fee is charged for (1) and (2).

(1) Call the Miyazaki City Call Center (225-2111) to request a garbage pickup.

Call Center Hours: 8:00 – 17:15 excluding

Saturdays, Sundays and holidays

(2) You can request a garbage pickup online from the

Miyazaki City website.



Air conditioners, TVs, freezers, refrigerators, washing machines,

You can request a pickup for up to three items at a time. The pickup date cannot be designated. Pickup is not accepted for some items.

Purchase Home Appliance Recycling Coupons prior to pickup if disposing of recyclable home appliances. (Home Appliance Recycling Coupon Center ☎0120-319-640)

(3) Bring your large garbage to the Eco Clean Plaza Miyazaki (☎30-6511). Dropoff requires

a separate Garbage Processing Fee.

\* Recyclable home appliances and other items are not accepted.

## Seven Basic Rules for Garbage Collection in Miyazaki City

1) Designated bags

Set out "burnable garbage" and "non-burnable garbage" in the designated bags. There are four Large, Medium,

2 Garbage collection points

Garbage collection point are managed by local authorities. To find the garbage collection point closest to you, ask your neighbors or the local authorities in your area. Do not set out garbage in plastic buckets or other opaque containers where the contents cannot be seen as collectors may not think it is garbage.

(3) When to set out garbage

Set out your garbage in the designated collection point by 8:30 a.m. The collection time may vary due to that day's collection schedule, the amount of garbage being collected, or for other

4 Amount of garbage that can be set out

You may set out up to 5 bags of garbage at a time. If you want to dispose of 6 or more bags of garbage, bring your garbage to the Eco Clean Plaza Miyazaki or ask a professional agent to dispose

⑤ Recyclables

Wash and dry recyclables (plastic containers and packaging, PET bottles, empty cans and bottles, paper packaging, etc.) before setting them out for collection. The only trash bags you can use are colorless, clear bags of less than 45L or colorless, translucent shopping bags. Do not double-bag

6 If garbage is left uncollected Garbage that is set out in violation of these rules will be affixed with an identifying sticker and left behind. If your garbage is not collected, take it home and set it out on the next collection day in line

7) Items that are NOT collected

Soil, sand, stones, car parts (tires, seats, bumpers, etc.), batteries, fire extinguishers, oil heaters, button batteries, Ni-Cd batteries, etc. Please inquire about these with a specialist recycler, manufacturer, or retail store.

### N.B. Non-burnable Garbage

Pottery, glass, heat-resistant glass

Garbage with edges such as knives should paper and clearly marked

Use until

empty.

Baby bottles (glass)

collection. Dangerous goods | (with all other parts that are burnable



Items larger than

large garbage.

1 m are considered

Home appliances



Other goods

Once a month

**Once a month** 

Use until empty,

then puncture outdoors away

from any flame to

drain completely.

LED **LED** 

Items that do not fit into a large bag can be taped to or covered with a large bag - one type of item per bag - as long as it is within one meter in length, width, and height. \*Taping (or covering) is only allowed when using a large bag.

#### **Metals** Metals

Microwave ovens, Remove any fuel or pots and pans batteries



Clothing

An item that is less han one meter in size but does not fit into a pag can be labeled the word on a piece of paper and sticking

Cans and spray cans 20 cm or more

Beverage/food cans over 20 cm in any direction

Sprays cans and other non-beverage/non-food cans

Caution Dispose of very rusty or dirty items as non-burnable garbage.

## Clothing and paper (No collection on 5th week) Four times a month

Paper Please do not use stretch wrap.
Tie up separately with string or plastic rope.







Once a month

Type Code



Paper packaging

On rainy days, place in a 45L or smaller clear bag to put out for collection.

#### **Other materials** Other materials

Dispose of items that are unclean,

wet, or stuffed with cotton or

feathers as burnable garbage

Fluorescent tubes

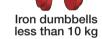
\* Broken fluorescent tubes are non-burnable garbage

Mercury thermometers

Non-LED

Difficult-to-break-down items Steel plate 5 mm or thicker









 Non-rechargeable lithium batteries · Lithium coin batteries

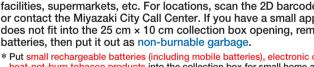
Button batteries (SR, PR and LR types) will not be collected. Please bring those types

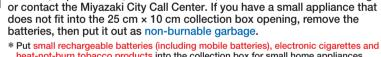
of batteries to shops such as electronic stores that officially collect them.

# Collection Points Small home appliances

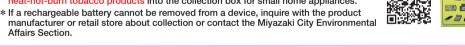








heat-not-burn tobacco products into the collection box for small home appliances.



\*PLEASE DO NOT put out for collection lithium-ion batteries that are used in rechargeable home appliances. They are combustible and dangerous.

Please use

garbage

the city's "3R"

## Collection Points Waste cooking oil

Waste cooking oil (vegetable oil) from households is collected at certain municipal collection or to find the locations of collection boxes.



### Contact Information

Miyazaki City Call Center

Household garbage separation and collection

separation app! 2 0985-25-2111 Miyazaki City Environmental Affairs Section 2 0985-21-1762 Miyazaki City Sadowara General Branch Office 🕿 0985-73-1111 Miyazaki City Tano General Branch Office 🕿 0985-86-1111





Miyazaki City Takaoka General Branch Office 🛭 1985-82-1111 Miyazaki City Kiyotake General Branch Office 🕿 0985-85-1147 ●Bringing household garbage to ECPM 🛮 Eco Clean Plaza Miyazaki 🛮 🕿 0985-30-6511

Personal computers ⇒ PC 3R Promotion Association ☎ 03-5282-7685 or request online at www.renet.jp

lacktriangleBatteries for small appliances, office and AV equipment, etc.  $\Rightarrow$  Search for cooperating stores/organizations at www.jbrc.com

**■**Button batteries  $\Rightarrow$  Button Battery Recycling Promotion Center  $\bigcirc$  0120-266-205

● Fire extinguishers  $\Rightarrow$  Fire Extinguisher Recycling Promotion Center ② 03-5829-6773

Information on collection during a disaster such as a typhoon  $\Rightarrow$  Automated message phone number 2 0985-27-3588 Information about the suspension of garbage collection can be obtained by automated phone message or by checking the city's website or the Miyazaki Garbage Sorting App. Suspension due to a typhoon will be announced after 7:00 a.m. on the day of the suspension.